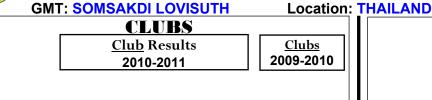
2010-2011 GMT Reports for District (or Undistricted) District 310 E



| | New Club | Actual New | Actual Dropped | Gain/ Loss of | Gain/ Loss of |
|-------------|-------------|---------------|----------------|------------------|------------------|
| Month | Goal | Clubs | <u>Clubs</u> | Clubs | <u>Clubs</u> |
| Jul/Aug/Sep | 0 | 0 | 0 | 0 | 2 |
| Oct/Nov/Dec | 0 | 0 | -1 | -1 | 1 |
| Jan/Feb/Mar | 0 | 0 | 0 | 0 | 1 |
| Totals | 0 | 0 | -1 | -1 | 4 |

Club Results 2010-2011 Goal, New, Dropped, Gain/Loss -0 -0.2 -0.4 -0.6 -0.8

Oct/Nov/Dec

Dropped

Jan/Feb/Mar

40

20

-20 -40

Jul/Aug/Sep

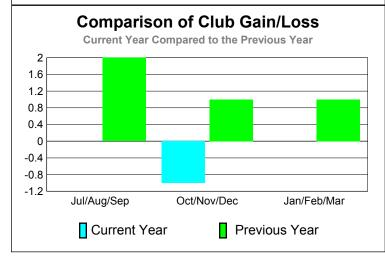
Current Year

Gain Loss


Jul/Aug/Sep

Actual

Goal

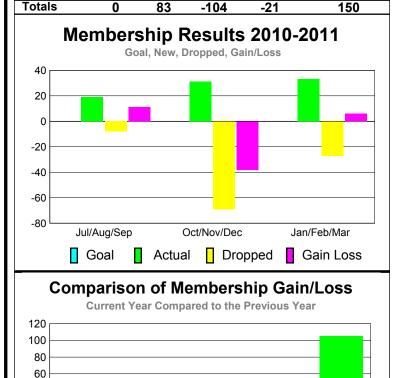


YTD Status Quo Clubs 2010-2011



MEMBERSHIP **Membership** Results <u>Membership</u> 2010-2011 2009-2010 Gain/ Net **Actual** Actual Gain/ Memb New Dropped Loss of Loss of Month **Memb** Goal Memb Memb Memb Jul/Aug/Sep 42 0 19 -8 11 Oct/Nov/Dec 0 31 -69 -38 3 Jan/Feb/Mar 33 -27 6 105 Totals

GMT CA: 5



Gender Comparison 2010-2011

Oct/Nov/Dec

Jan/Feb/Mar

Previous Year

